- All finishes are priced the same.
- Specify metal, patina, and escutcheon.
- Fixtures are UL rated for indoor and outdoor damp locations. A damp location is a protected area that is subject to moisture; such as under the eave of a roof.
- See page Tiii for electrical box location.
- · Support blocking in wall is recommended.

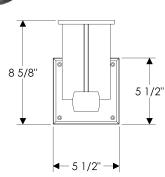
Ø 4 3/4"

Wall Sconce



67/8





WS405 Post-Ring Sconce with E403 Square Escutcheon

5 1/2" x 8 5/8" x 6 7/8" \$ 1655.00

Weight: 11 lbs.

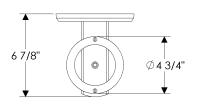
• 1 incandescent or compact fluorescent type A bulb.

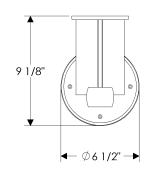


- 100 watts maximum.
- Bulb not included.
- Price includes glass shade (Globe 001).









WS405 Post-Ring Sconce with E419 Round Escutcheon

6 1/2" x 9 1/8" x 6 7/8" \$ 1655.00

Weight: 11 lbs.

 1 incandescent or compact fluorescent type A bulb.



- 100 watts maximum.
- · Bulb not included.
- Price includes glass shade (Globe 001).



1020 Airport Way Hailey, Idaho 83333 toll free 888.788.2013 • ph. 208.788.2013 • fax 208.788.2577 info@rockymountainhardware.com www.rockymountainhardware.com